

BOOKWORMS BOOKCLUB



HOW IT STARTED

Pandemic - book club in a bag Book Cart Queens: https://bookcartqueens.com Picking ideas from several places. Adding what I like to do:

FIRST PROGRAM

crafts and games

First Bookworms Book Club - 10/22 -Series from Elephant and Piggie by Mo Willems Early Chapter No book for kids + swag + paper -15 min distriction activities activity -1 sessions - 12 kids each -1 sessions - Parents did not stay -Parents countries -Parents -P

TRIAL RUN &

Perting BA Cirial run 5/22 Everyone got a small book + swag 2 sessions - 6 kids with parent Wed at 6:30 pm and Sat at 10:30 am

Feedback parents:
Wed night, no parents, have a reading Aby Fig Brith At kids

- -Series from Early readers or Early Chapter Books
- -15 min discussion, crage and activity
- -1 sessions 12 kids each
- -Parents come in after discussion
- -Time 6:30-7:15 pm (45 min)





Pete the Cat

They each got a small book
Button bracelet craft
Played Pete the Cat

•••••

Fly Guy (presents)

bingo with prizes.

Made Fly guy
puppets.
Had a Bug Hunt with
prizes!

Elephant and Piggie

Read any Pete the Cat

book

Made E&P masks

Pin the trunk on the elephant

Katie Woo and Pedro

••••••

tatie Woo aria i earo

Mys

Made a Chinese

drum.

Tried out musical instruments.

Dr. Seuss

Read any Dr. Suess

book

Dressed up like the

cat in the hat or

thing 1 & 2

Played "I can do

0000000000000

Yasmin

Made binoculars.

Youth floor

scavenger hunt.

Amelia Bedelia

Mercy Watson

They all got a book!

Made Paper Plate Pig

Relay Race to feed

Mercy buttered

Nate the Great and

<u>Olivia</u>

toast!

Made a decoder

wheel.

Used that to solve a

mystery.

WHAT WORKED THE BEST...

Parents wait outside for the first 15 minutes.

••••••

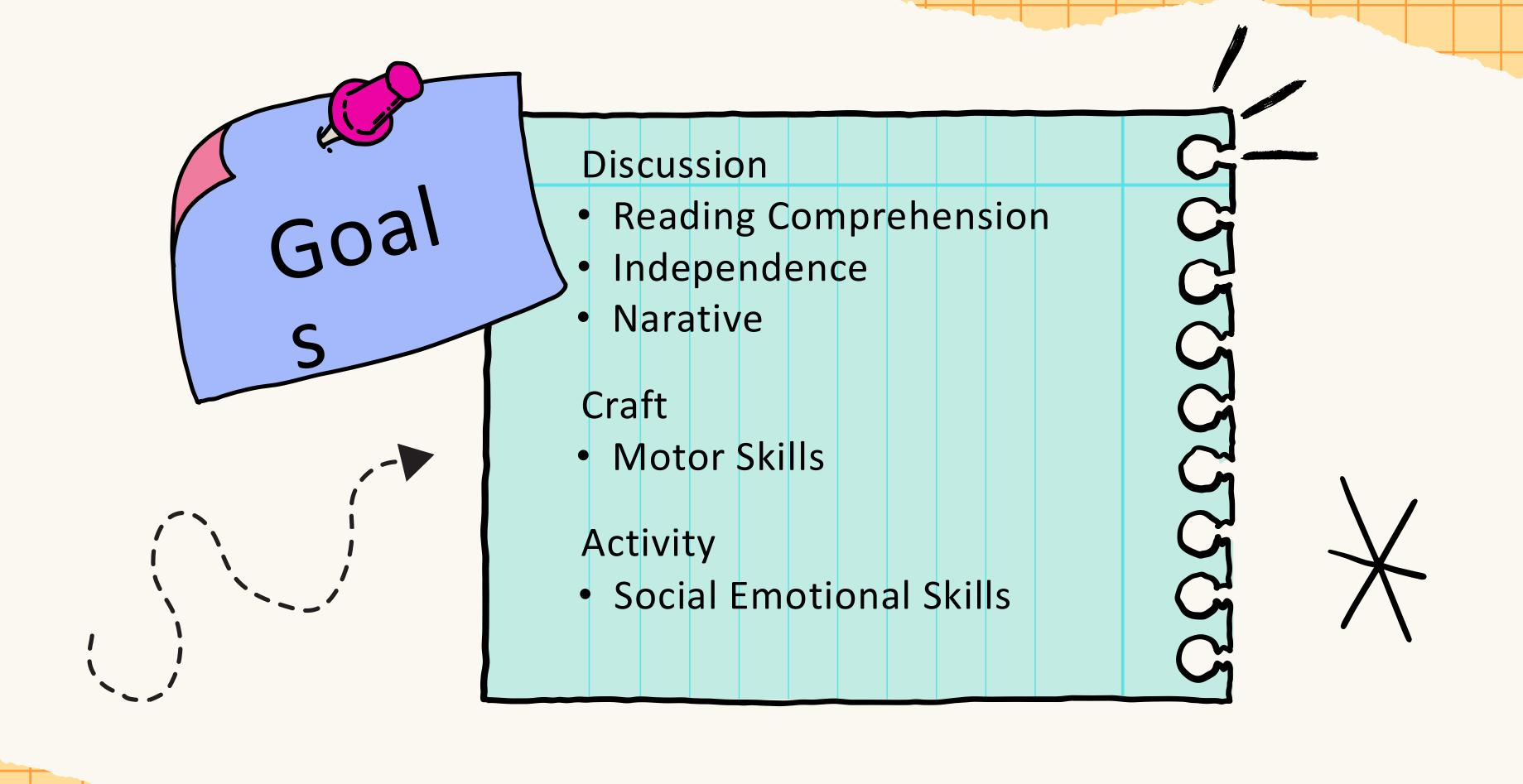
15 minutediscussion15 minute craft15 minute game

CHALLENGES...

Limiting sessions to 15 kids with 12 showing up.

Making
sure they
read at
least one
book.
Keeping
them on

topic.





RUNNING THE "DISCUSSION"

Ask very simple questions on the main characters of the series.

*Ask them to share what happened in the book they read.

*What they liked and didn't like?CRAFTS & GAMES

*Faxe the matta and skill level of the kids.

• IS THIS PROGRAM EXPENSIVE?

Only if you buy books for all the participants. I try to use things we already have in the library. My budget is usuall less than \$25

IS THIS A FUN
 PROGRAM TO

Yes! Ribbis by far my favorite program to run. The kids and I have so much fun!





Create programs that help develop motor skills and support this developmental stage.

Crafts:

Glue

Scissors

Pipe cleaners

Buttons

Pop-poms

Games:

I can do that (Cat in the

Hat)

Relay race

Easy "hunt" (bug hunt)

Easy scavenger hunt.

Obstacle course

Building toys/games


Carnival games



 New youth librarian, wanted to start my own program to get to know community better.

I was feeling drawn to longer & more complex books than our ages
 2-5 storytime would allow, including picture book biographies.

 All of this motivated me to create my own program series...



STRUCTURE

- INTRODUCTIONS & GET-TO-KNOW YOU
 QUESTION
- Read through (1) picture book biography
- Craft or interactive activity
- Take Home Packet with activities, themed booklist and more fun facts about the historical person.

INTERACTIVE

School Italian the ground with the kids, trace the letters with my finger and encourage the kids to ask questions throughout the story.

I do this to help them feel comfortable participating and offering their own thoughts into the

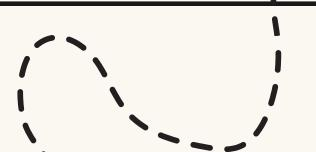
KID-LED CRAFT

I do not provide the kids with an example or a final project to emulate and usually leave the craft or activity as openended as possible, to encourage creativity.

• BUILDING

TRESAMESON SEMENTS ended up producing a lot of regulars who I got to know better than I would in a regular storytime. It got the kids mor excited to come to the library since they had a personal relationship with me!:)

mix.





Past Program Themes (Feel Free to Steal! :))




Mary Anning Release Ooblek &
Fossil Figurines



Craft - Drawing (with cardboard KH inspired stencils I made)



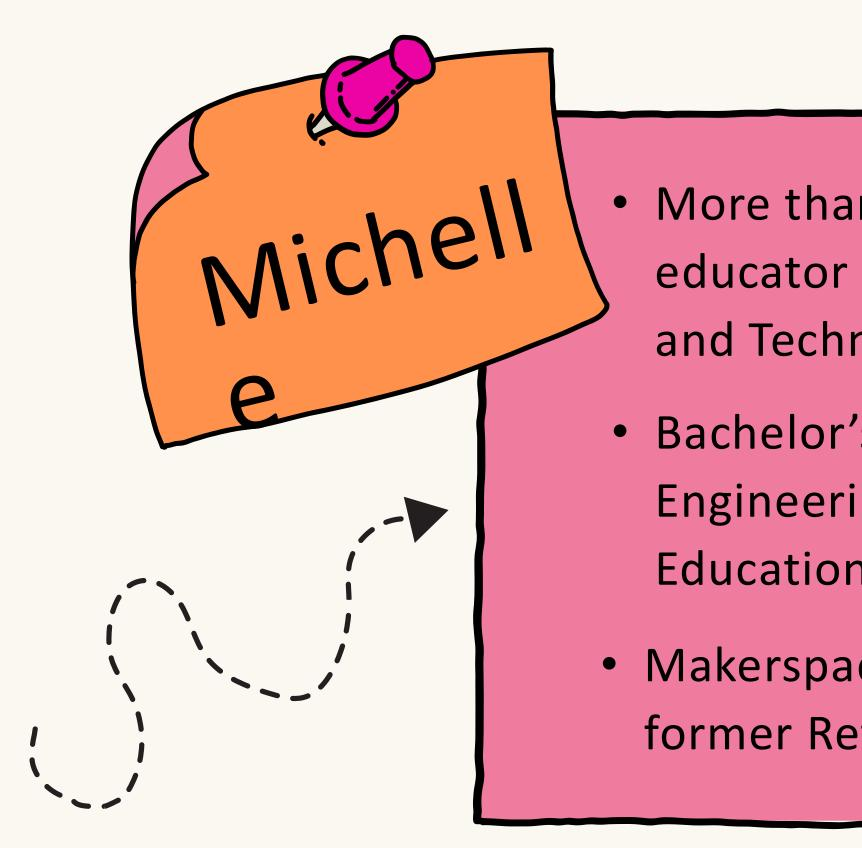










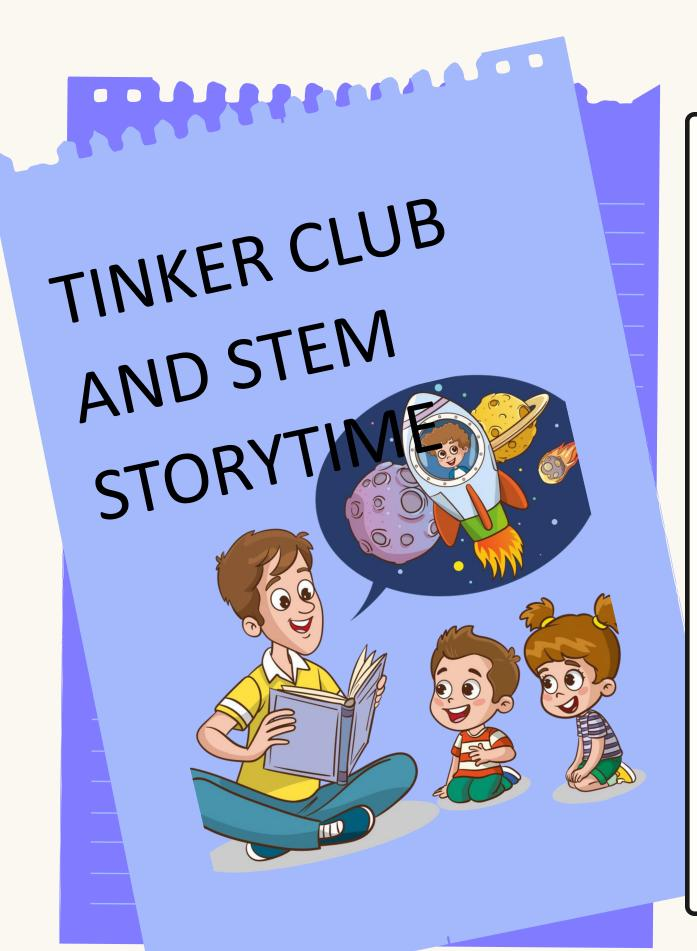


More than 15 years as an educator in Math, Science, and Technology.

- Bachelor's degree in Engineering, Master's in Education.
- Makerspace Coordinator / former Reference Assistant







TINKER CLUB

Tinker Club is a drop-in STEM program that runs weekly during the summer.

Activities are designed to teach a specific concept and typically involve a take-home element.

STEM STORYTIME

STEM Storytime connects books to science and technology. We start with an introduction and quick discussion of the topic ("what do you know about...?").

We read a book from our STEM collection, asking and answering questions along the way.

We then do an activity (typically with a take-home element) to reinforce the topic.

Activities are "grownup and me" projects and adults are required to accompany their little ones.



A Few Past Programs

Electricity

What is electricity? How does it work?

•••••

Makey Makey kits with laptops



Caterpillar and Bean
Build mini terrariums
(and plant bean seeds)

Computers

What is a computer? How does it work?

"Deconstructing" old desktop



If I Built a Car
Create balloon cars

Paper Engineering

What can we do with paper?

Origami,
paperfolding,
building paper



Gravity is Bringing Me

Makenslime

Lego Challenge

What can you imagine and

create?

Lego Bingo -

complete



Not a Box

Construct with Cardboard

The Big Idea

We want to meet the unique needs of this age group, fostering independence and critical thinking while building relationships. Each program does that with a slightly different focus.

Bookworms:

Build reading independence and comprehension

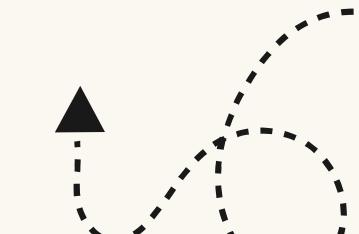
Tinker Club / STEM Storytime:

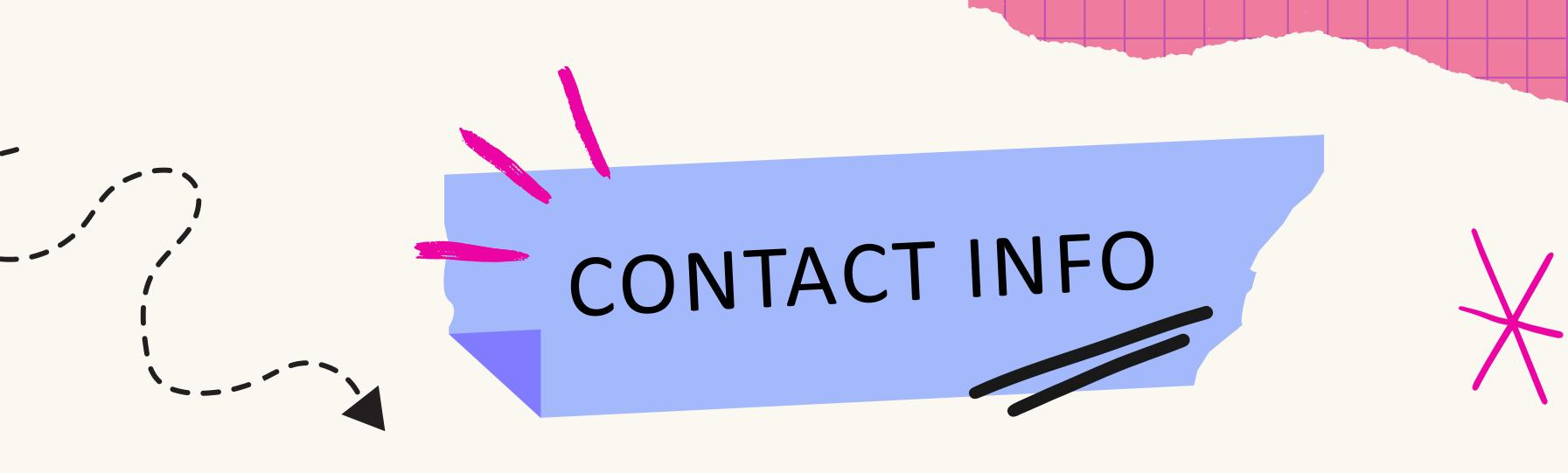
Connect reading to doing, focusing on the physical world

History Makers:

Highlight awardwinning books in our collection

••••••





DANA BUSSARD

Plymouth District Library dbussard@plymouthlibrar y.org 734-453-0750 x207

SAM STACHOWIAK

Plymouth District Library scooney@plymouthlibrary. org 734-453-0750 x265

MICHELLE BERENS

Plymouth District Library mberens@plymouthlibrary .org 734-453-0750 x274



